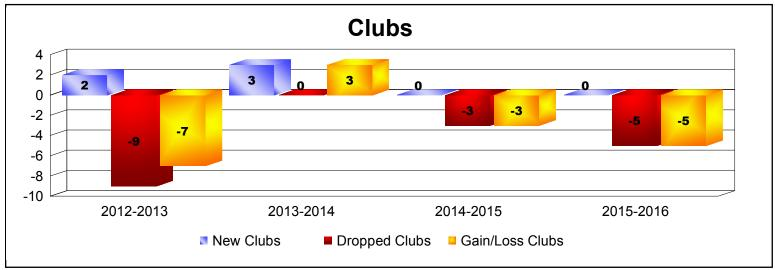
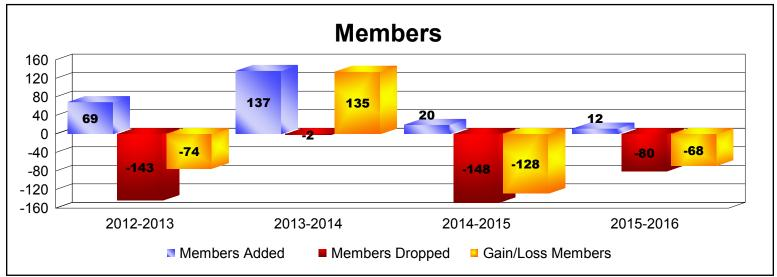
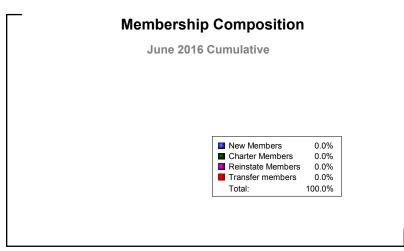
**Disbanded Districts**As of June 2016 Cumulative

Year	New Clubs	Dropped Clubs	Gain/ Loss Clubs	New Members	Charter Members	Reinstate Members	Transfer Members	Total Member Added	Total Members Dropped	Gain/ Loss Members
2012-2013	2	-9	-7	26	42	0	1	69	-143	-74
2013-2014	3	0	3	16	97	24	0	137	-2	135
2014-2015	0	-3	-3	19	1	0	0	20	-148	-128
2015-2016	0	-5	-5	3	1	8	0	12	-80	-68
Average	1	-4	-3	16	35	8	0	60	-93	-34









MBR0065 Page 1 of 1 7/21/2017 12:51:22PM